Principal: Mr. Eric Michaelsen

Superintendent: Dr.Mary Ticknor

LEMONT TWP HIGH SCHOOL

♀ 800 PORTER ST LEMONT, IL 60439 3777 **☎** (630) 243-3230



Multiracial

Pacific Islander

2%

0%

School Environment

Grades: 9-12



Students 74% **Teachers** 52%

Less

Do principals and teachers implement a shared vision for success?

Collaborative Teachers Average

Do teachers collaborate to promote professional growth?

Ambitious Instruction Average

Are the classes challenging and engaging?

Supportive Environment More

Is the school safe, demanding, and supportive?

More **Involved Families**

Does the entire staff build strong external relationships?

Student Attendance and Mobility

Attendance Rate

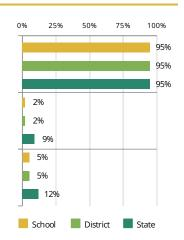
Rate at which students are present, not including excused or unexcused absences

Chronic Truancy Rate

Percentage of students who have been absent without valid reasons for 5% or more of regular school days

Student Mobility

Percentage of students who transfer in or out of the school during the school year, not including graduates



LEMONT TWP HIGH SCHOOL

School Highlights

Academic Courses

8th Grade Algebra, AP Biology, AP Calculus BC, AP Calculus BC, AP Chemistry, AP English Language and Composition, AP English Literature and Composition, AP Environmental Science, AP Government, AP Physics I, AP Physics II, AP Psychology, AP Statistics, AP United States History, Auto-Body I, Auto-Body II, Automotive Technician I, Automotive Technician II, Band, Bilingual Programs/Courses, Bilingual Support, Calculus, Ceramics, Choir, Computer Maintenance I, Computer Maintenance II, Constructio...

Physical Education, Heath and Wellness

Health Education Courses, Nutrition, Weight Lifting/Toning

Athletics

In 2013-14, Lemont High School won its third straight Presidents' Cup, which is awarded to the South Suburban Conference's top athletic program. This award is a reflection of the widespread success of our athletic program. All of our student-athletes and coaches should take a great deal of pride in winning this award.

Career Development Courses and Programs

Accounting II, Accounting I, Accounting III, Architectural

Concepts, Business Economics, Business Law, Business

Drafting I, Architectural Drafting II, Business and Technology

Leadership, Cabinetmaking & Millwork I, Cabinetmaking &

Millwork II, Child Development and Parenting, Commercial &

Advertising Art I, Commercial & Advertising Art II, Computer Concepts and Software Applications, Cooperative Education,

Other Programs and Activities

8-9th Grade Transition Workshops, Art Club, Auditorium Tech Crew, Chess Club, Conflict Resolution, Drafting Club, Drama/Theatre, Environmental Club, Forensics/Speech Teams, Journalism Club, Language Clubs, Literary Magazine, Marching Band, Math Club, Model U.N., National Honor Society, Newspaper, Parent Associations, Scholastic Bowl, Science Club, Student Council/Government, Technology Club, Tutoring Program, Yearbook Club

School Awards

National Merit Finalist Alexandra Albrecht, 2014 IHSA Cheerleading State Champs, 2014 IHSA Baseball State Champs, Chicagoland Junior Achievement champs, Golden Apple Scholar Emily Durham, numerous individual and team state qualifers in athletics and activities

Drafting, Early Childhood Education, Family and Career Relationships, Introduction to ...

School Personnel Resources

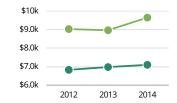
Special Education Teacher

Facilities

District Finance

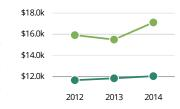
Instructional Spending per Pupil includes only the activities directly dealing with the teaching of students or the interaction between teachers and students.

	2012	2013	2014
District	\$9,022	\$8,959	\$9,641
State	\$6,824	\$6,974	\$7,094



Operational Spending per Pupil includes all costs for overall operations in this school's district, including Instructional Spending, but excluding summer school, adult education, capital expenditures, and long-term debt payments.

	2012	2013	2014
District	\$15,917	\$15,494	\$17,110
State	\$11,664	\$11,842	\$12,045



Educator Measures

In the last six years, 1 principal have led this school. In the last three years, an average of 95% of teachers return to this school from one year to the next.

Measures of teacher attendance and proficiency will be added to this report in 2015.

FOR MORE INFORMATION

Visit IllinoisReportCard.com to see additional details about each item of information for this school. There you will find charts spanning multiple years, detailed explanations, resources, more of the school's programs and activities, and powerful tools that let you dig deeper into data.

Most of this data has been collected by ISBE from school districts through data systems. Some information, such as the School Highlights, is entered directly by principals and can be updated throughout the year.